


www.kit.solutions



KIT 24x60 MINIMAL

€ 233,750.00

NO. OF CONTAINERS: 9

DELIVERY TIME: 4 WEEKS FROM EXW ORDER

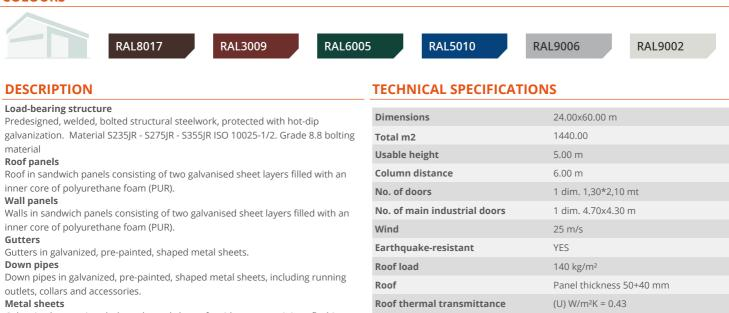
VALIDITY PRICES FROM 01-2021 TO 12-2023

Panel thickness 50 mm

(U) W/m²K = 0.45

KIT.24x60 MINIMAL is a detached shed with a double-pitched roof, consisting of hot-dip galvanized steelwork with spandrel sandwich panels, main door and industrial sliding door.

COLOURS



Galvanized, pre-painted, shaped metal sheets for ridges, corner joints, flashings and eaves and any other necessary element.

Industrial sliding door

Aluminium industrial sliding door in sandwich panels, with tracks and accessories for opening.

Door

Single door with push bar and accessories.

DOCUMENTS SUPPLIED

- · Architectural drawings
- $\cdot\,$ Engineering calculation and analysis report
- · Installation Manual
- $\cdot\,$ Technical data sheet, manuals and declaration of conformity
- $\cdot\,$ Structural drawings of steelworks to hand over to relevant authorities
- · BOMs

Walls


· Certificates of structural materials

Wall thermal transmittance

· Certificates of origin (if required)




www.kit.solutions



KII 24x60 MINIMAL

ADDITIONAL OPTIONAL CARD



OPTIONAL PRODUCTS

· Skylights

- · Wind-catchers or SHEVS (Smoke and heat exhaust ventilation systems)
- · Lifelines
- · Cage ladder for access to the roof
- · Recessed fasteners (hidden screws)
- · Additional industrial sliding doors 4.70x4.30 m
- Additional doors 1.20x2.10 m

OPTIONAL SERVICES

Transport in Italy and all over the world

KIT.SOLUTIONS products are delivered Ex-Works, loaded on containers or trucks. Transport can be included in the supply, with all necessary shipping documents.

Installation by skilled staff

KIT.SOLUTIONS products have been designed to be self-installed by skilled technical staff using appropriate installation equipment. Should this not be case, our installation team will be available for a quick, safe, turnkey solution.

Technical supervision during installation

DIY installation can be complemented with technical supervision of all installation phases.

Foundation design

Foundation design and plans can be included in your order on request (only drawings showing template positions and stresses are included in the basic supply). Two standard foundation designs are available to this purpose. Should these loads differ from your expectations, a new, customized design can be requested.